

Nursery Home Learning – Spring 2 'What's Outside?'



Dear Parents and Carers,

This term we are learning about the life cycle of a butterfly and will be watching caterpillar eggs hatch. We will also be learning about the lives of others and will be looking at pictures related to Wales and Ireland as well as listening to Welsh harp music and Irish dance music. This will be linked to St David's Day and St Patrick's Day. We hope you find this home learning useful to share time together and understand how

you can help at home. Please support your child to learn at home if they are absent from school. Please share your child's success as home by emailing nursery@cavclosei.derby.sch.uk



Make time to be active every day!

Enjoy being outside whatever the weather!
Encourage your child to manage their own coat, gloves, hat and wellies
Help your child to talk about their feelings.

Click the link for our school poster 'Love to Read with the Mood Monsters';

https://www.cavclosei.derby.sch.uk/wp-content/uploads/2020/05/MMLoveRead.pdf



Talking and playing with your child is the best way for your child to learn

Please find time to look at the website below for ideas and information on how you can help your child to learn. Hungry Little Minds - https://hungrylittleminds.campaign.gov.uk/ for parent tips on how to help your child to develop language.

Take time, wait after asking a question or giving a direction
Use these questions to encourage talk about where you live

Key Questions

→ I will talk about what I see, using a wide vocabulary.

What do we need to grow and be healthy?

What type of flower is this?

What do ye
think is
outside?
Where will
we find
minibeasts?



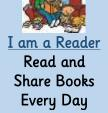
ourselves? Other living things?

How do we

look after


Can we find other insects?

How are they the same? How are they different?



'The Very Hungry
Caterpillar' by Eric
Carle
https://youtu.be/75N
QK-Sm1YY

'Monkey Puzzle' by Julia Donaldson https://youtu.be/r7Ji KdKA7hY



'The Very Quiet Cricket' by Eric Carle https://youtu.be/YdiGEj z5b0Q



'The Very Busy Spider' by Eric Carle https://youtu.be/TfLOg-XRxnA





We are learning Phase 1 Phonics using 'Letters and Sounds'

Follow the links to join in with Maddison and Felix Rhyme and rhythm - https://youtu.be/1gH2S8OzvQ8

Voice Sounds - https://youtu.be/g8u84XGhRgo

Log onto Phonics Play https://www.phonicsplay.co.uk Username:jan21 Password:home Play the listening games



Practice writing your name every day.

Use the link to the letter formation poster on the school website: https://www.cavclosei.derby.sch.uk/wp-content/uploads/2020/05/Letter-formation-sheet.pdf




Dough Disco

Follow the link to join in with Mrs Howett with to support early writing skills https://youtu.be/xslBHMUyIr8

Writing Challenge:

Can you draw your favourite fruit and vegetables? Use the right colours to make your drawings look really good.



Working with Numbers - White Rose Maths

Composition of numbers to 5

https://assets.whiterosemaths.com/fixed/wrm/2020/11/PDF-Alive-in-5-Week-1-Session-3.pdf Comparing numbers to 5

https://assets.whiterosemaths.com/fixed/wrm/2020/11/PDF-Alive-in-5-Week-1-Session-4.pdf Equal and unequal groups

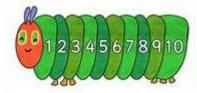
https://assets.whiterosemaths.com/fixed/wrm/2020/11/PDF-Alive-in-5-Week-1-Session-5.pdf Composition of numbers to 5 in 2 groups

https://assets.whiterosemaths.com/fixed/wrm/2020/12/PDF-Alive-in-5-Week-2-Session-1.pdf



I am an Artist and a Mathematician

Make your own caterpillar number line from 0 to 10



I am a Scientist

Go on a bug hunt and record the different bugs you find. Use the



checklist below.


Use these words to help your child develop a positive attitude to learning;
You CAN do it!
Try again
It's okay to make a mistake

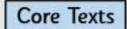


High Quality Texts

Fiction

Non-Fiction















Multi- media

Blippi — Fruit and Vegetables https://www.youtube.com/watch?v=9q2FUkXBc5M Rhymes and Songs

'A Caterpillar's Very Crawly'
'Two Little Dicky Birds'...(butterflies,
caterpillars)
'Incy Wincy Spider'