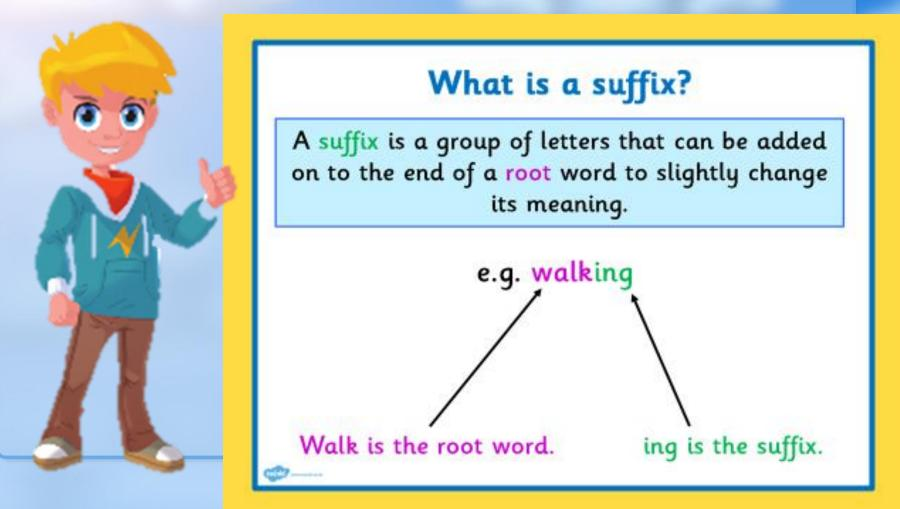
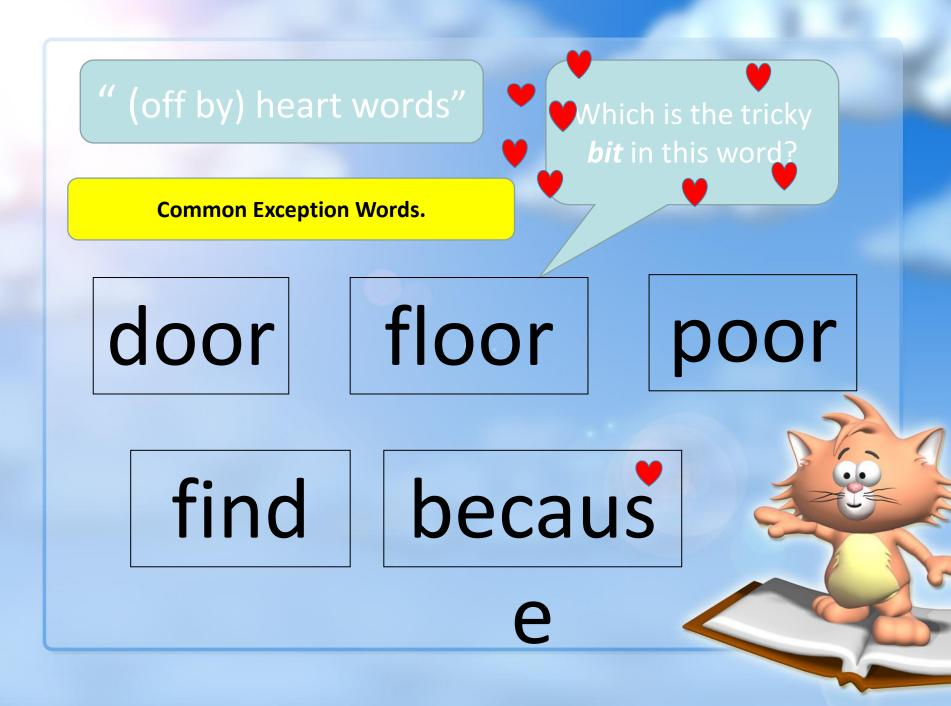
Welcome to this weeks Word Wise Lessons!

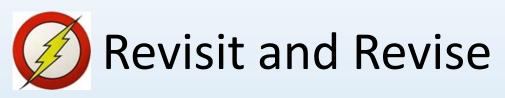


This week we will be learning the spelling rule for adding the suffix ing, ed, er, est, y to words ending in y.

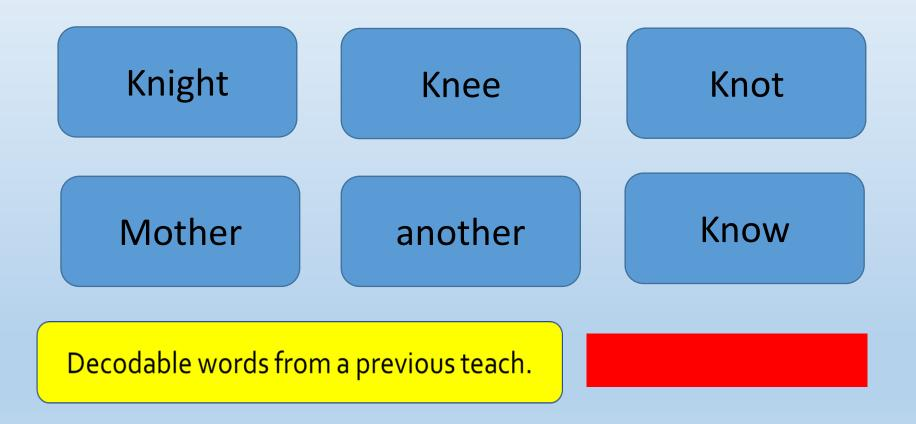


Monday





"flash words"



Revisit and Revise Practise reading the phase 2 3 and 5 graphemes.



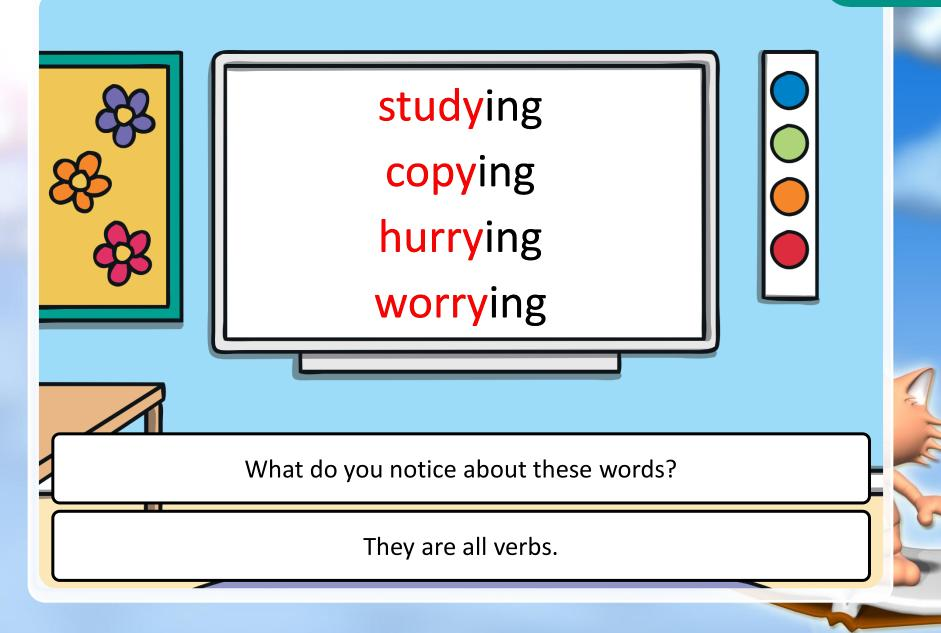


Spelling

Today, we are learning to add the – ing suffix to words ending in y. Todays learning is....

Say it! Look at it. Say it to the window, the door, the floor. Look at it.

ing





When we add the –ing suffix to a verb, it is talking about the action being done.

study – studying

copy – copying

You may want to give children an example here, such as, 'I am copying.' or 'He was worrying.'. VVOLLY VOLLY


Click me for Kit's teaching tips!

marry - marrying hurry - hurrying copy - copying cry - crying

When a verb ends in **y**, we leave the y and just add -**ing**.

-ing Words Picture Match


Flo shows the class some pictures including some of this week's spelling words. Can you read the verbs and match them to the correct picture?





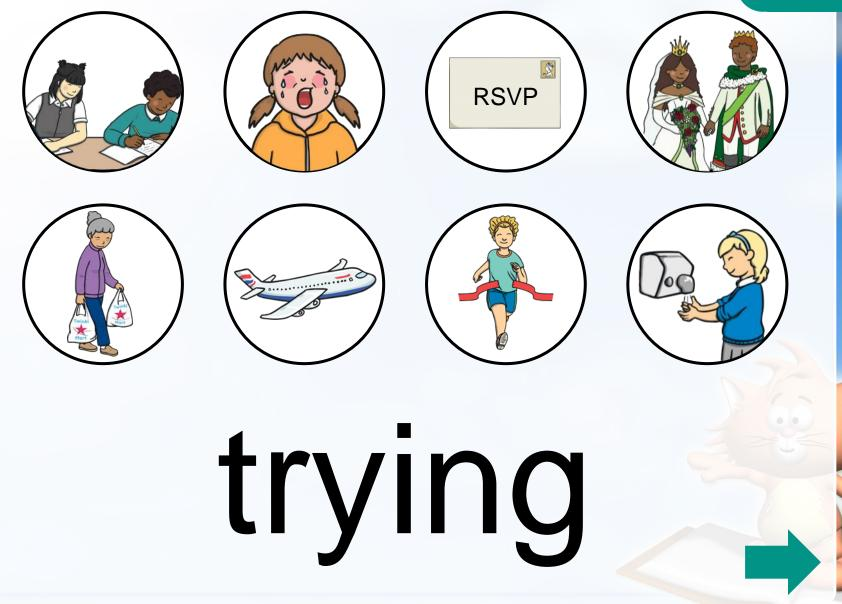




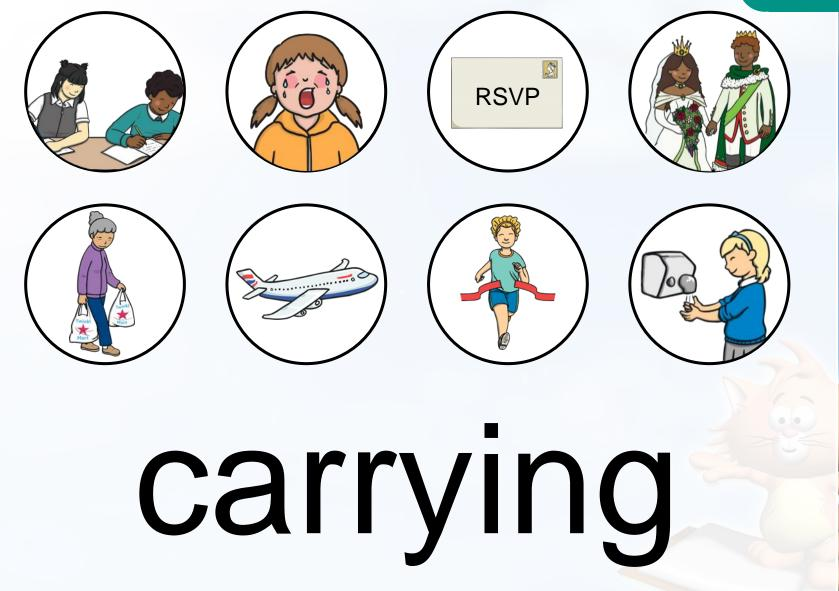


marrying











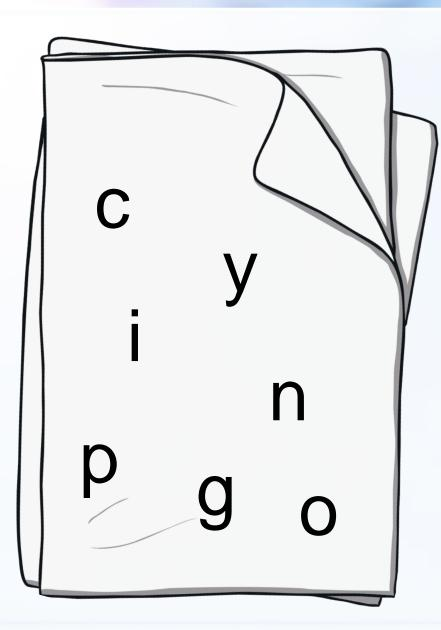
"Did anyone notice what we have to do when we add the – ing suffix to a verb ending in y?" asked Ash.

"It looks to me like you just keep the 'y' and add -ing to the word," said Sparks. "Excellent!" smiled Ash.



Can you help me look for the 'ing' words and then unscramble the remaining letters.

> With a friend can you write the words on your whiteboard?



copying

Practise

copying


Help

Check

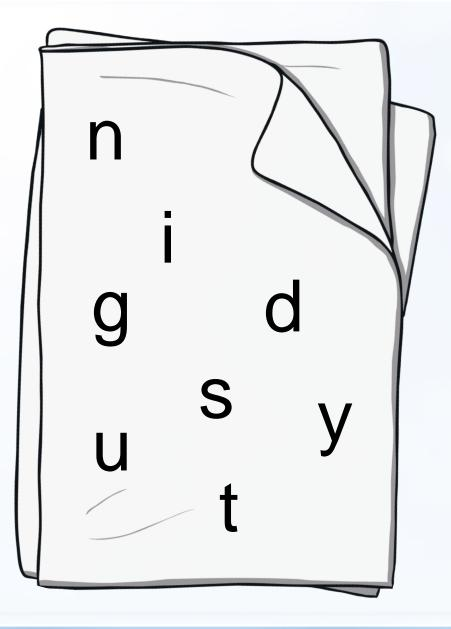


hurrying

hurrying







studying

studying

Help

Check

Text Detectives

Apply

Can you spot any verbs that end in the -ing suffix?

To photocopy, you must go to the photocopying room. Please do not talk in the corridors. Try the door first. If trying the door doesn't work, knock on the office door. If there is no reply, tell the teacher that no one is replying and they will let you in.

Check

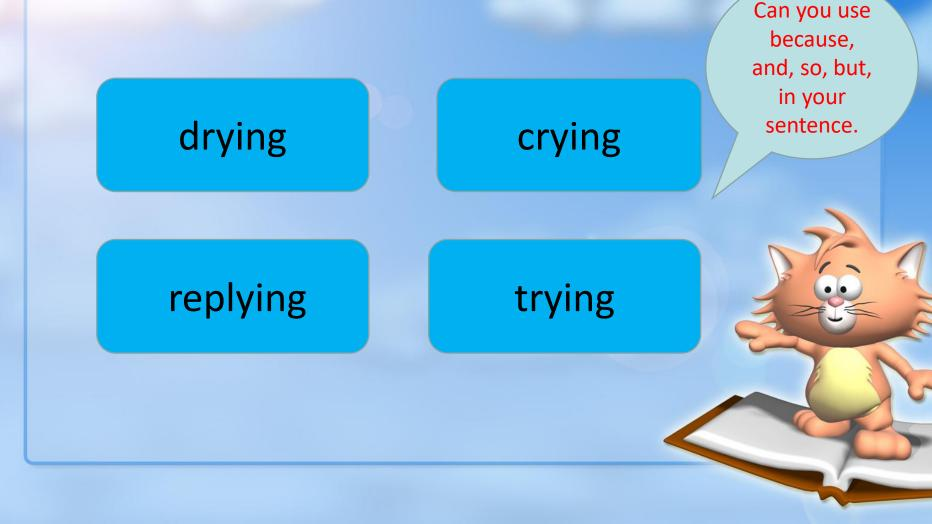
SU

hurrying trying tidying studying worrying crying copying replying

Today, we have learnt to add —ing to verbs ending in y.


> Can you read these words. I will then say a word can you write it down scrunch it up into a snowball and aim it at the door!

Can you write some interesting sentences using these words.



Great job today. We learnt that we just keep the 'y' and add ing to the words

Tuesday





Revisit and Revise Practise reading the phase 2 3 and 5 graphemes.







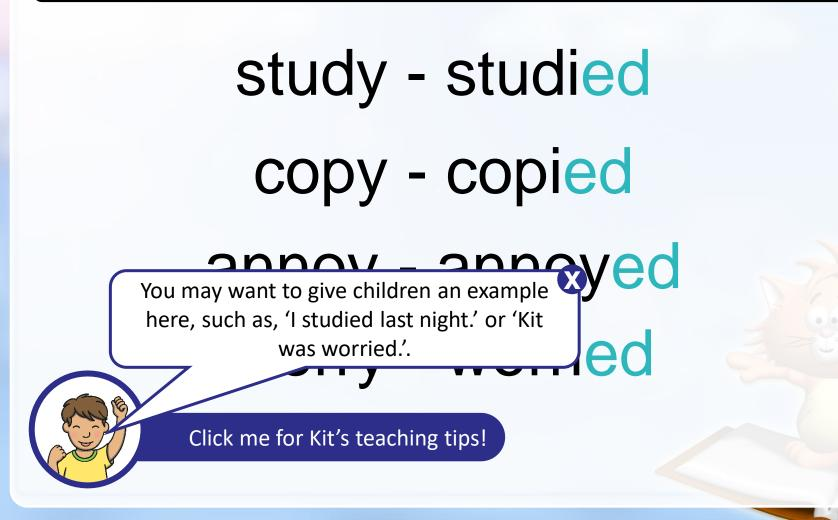
Today, we are learning to add –**ed** to verbs ending in **y.** Todays learning is....

ed

Say it! Look at it. Say it to the window, the door, the floor. Look at it.

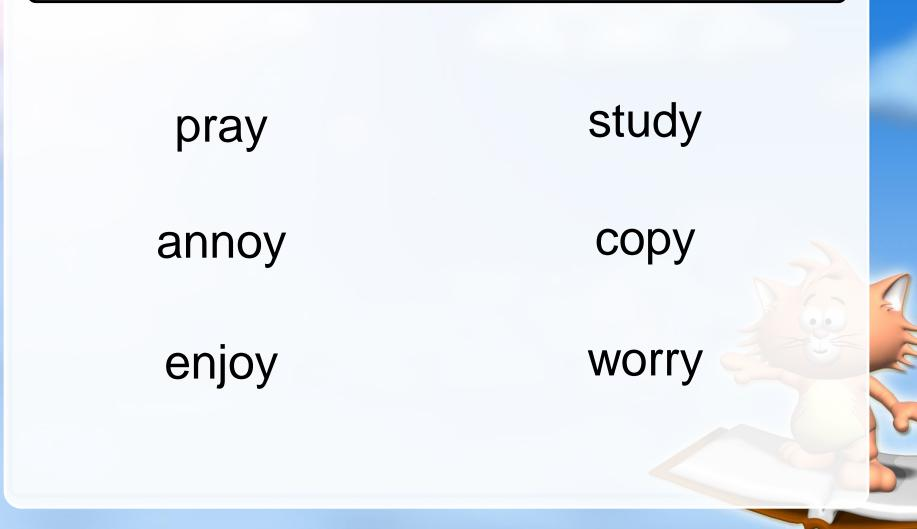


When we add the -ed suffix to a verb, it means the action has already happened.



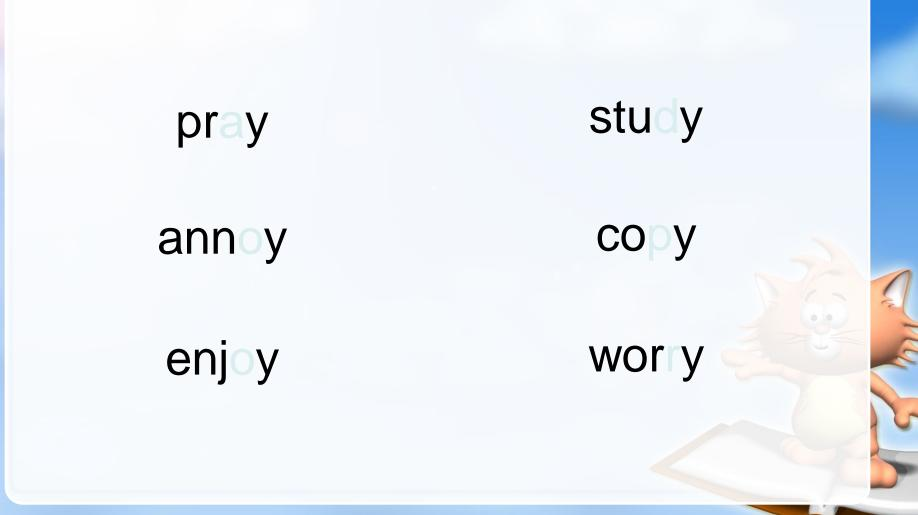


When a verb ends in **y** and you want to add the –**ed** suffix, you must look at the letter before the **y**.



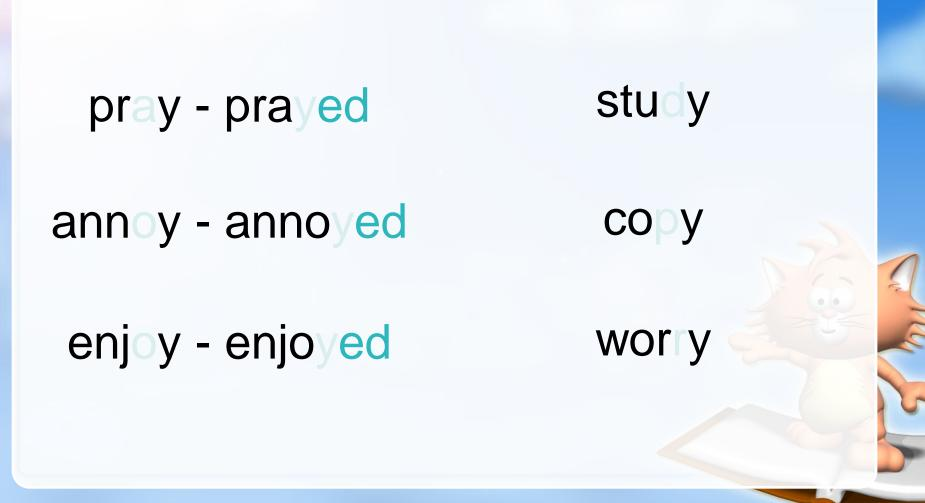


When a verb ends in **y** and you want to add the –**ed** suffix, you must look at the letter before the **y**.





If the letter before the **y** is a consonant, we replace the **y** with an **i** and then add –**ed**.





If the letter before the **y** is a consonant, we replace the **y** with an **i** and then add –**ed**.

pray - prayed study - studied

annoy - annoyed

coy - cop ed

enjoy - enjoyed WO

worry - worred

Practise reading these words. Teach

My turn ... Together ... Your turn ...

> enjoyed carried hurried played stayed replied prayed married



-ed or -ied?

All the words have the -ed suffix. Can you help to work out which is the correct spelling?



pray



praied



сору

copyed

copied



stay

stayed

staied



play



plaied



worry

worryed

worried



try

tried

tryed



annoy

annoyed

annoied



cry

cried

cryed



study

studyed

studied

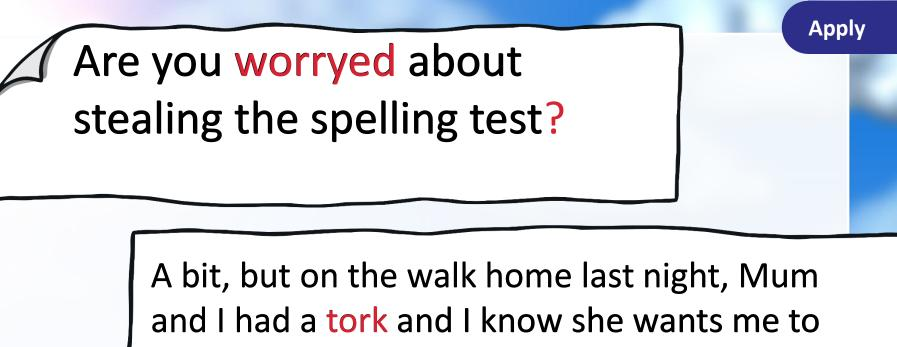


Champion Checkers

Ash and Sparks are passing secret notes to discuss their plan for cheating on a spelling test. Can you spot the spelling mistakes?

Proofreading is an important skill. Encourage your children to proofread their own or a friend's work.

Click me for Kit's teaching tips!



Okay, let's meet in here after we have **plaied** out at playtime – about too o'clock. When we have **copyed** the words, we can go back out for playtime.

do well. I can't let her down.

Before you complete the crossword can you write an interesting sentence using one of these words?



warried.	prayed.
copied	enjoyed.
carried.	employed.
pinyed	stayed
atudied	annoyed


Can you use because, and, so, but, in your sentence.

Today, we have learnt to add –ed to verbs ending in y. what is a verb – action word

Remember the rule:

add "-ed" to a verb to change it to the past tense. For example, "talk + ed = talked". when the verb ends in "e", add only "d." For example, "arrive + d = arrived". when the verb ends in consonant + "y," change the "y" to "i" and add "-ed".

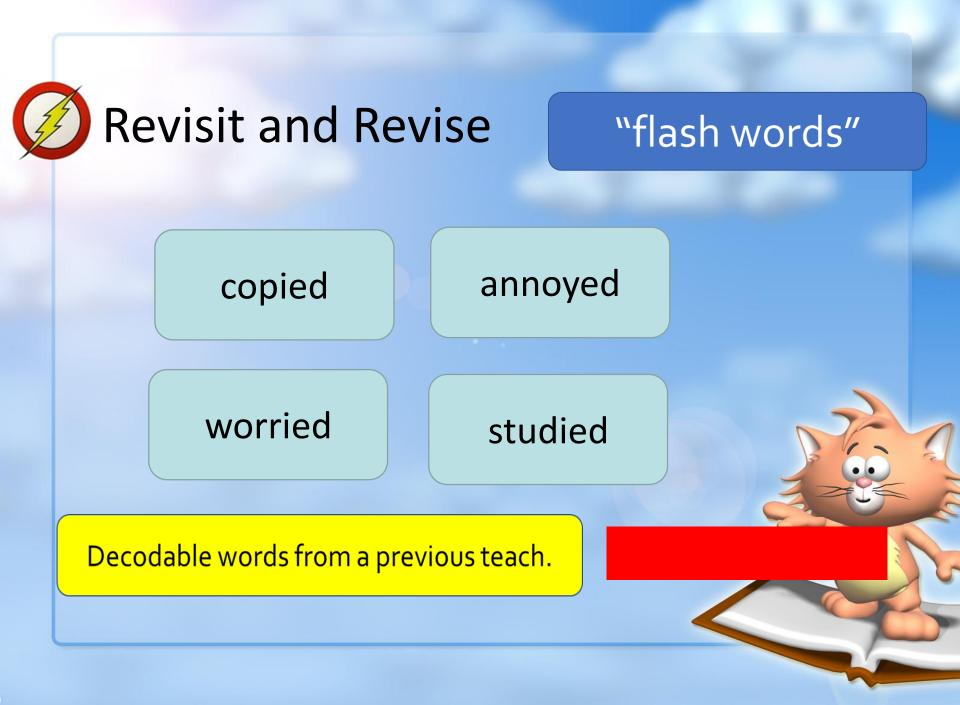
Wednesda

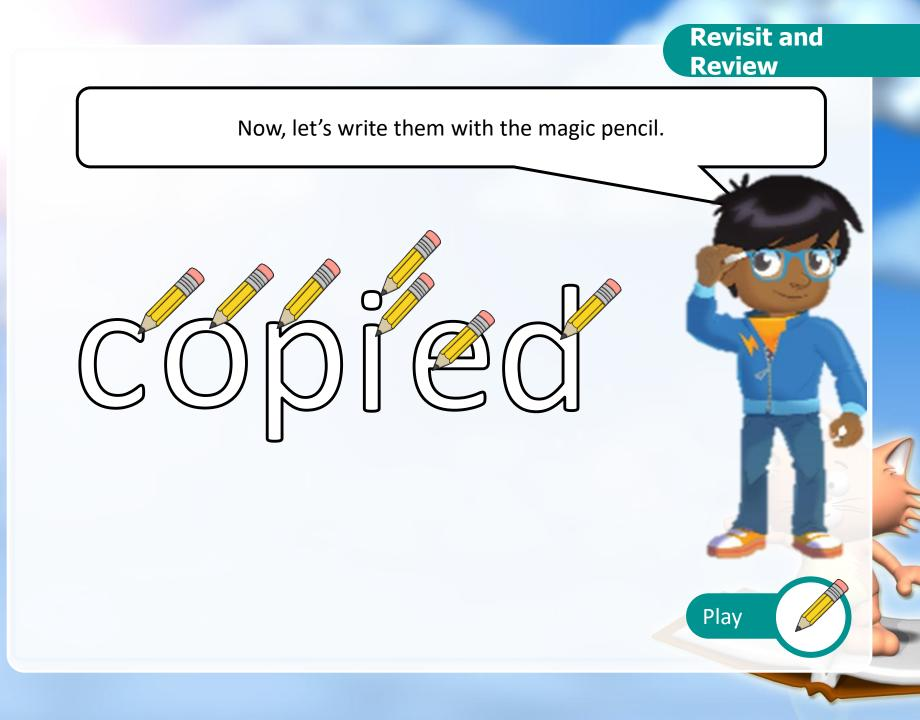


Revisit and Revise Practise reading the phase 2 3 and 5 graphemes.





























Spelling

Today, we will be learning how to write sentences that have the –ed and –ing suffix.

We are also be learning about verbs.

Todays learning is....

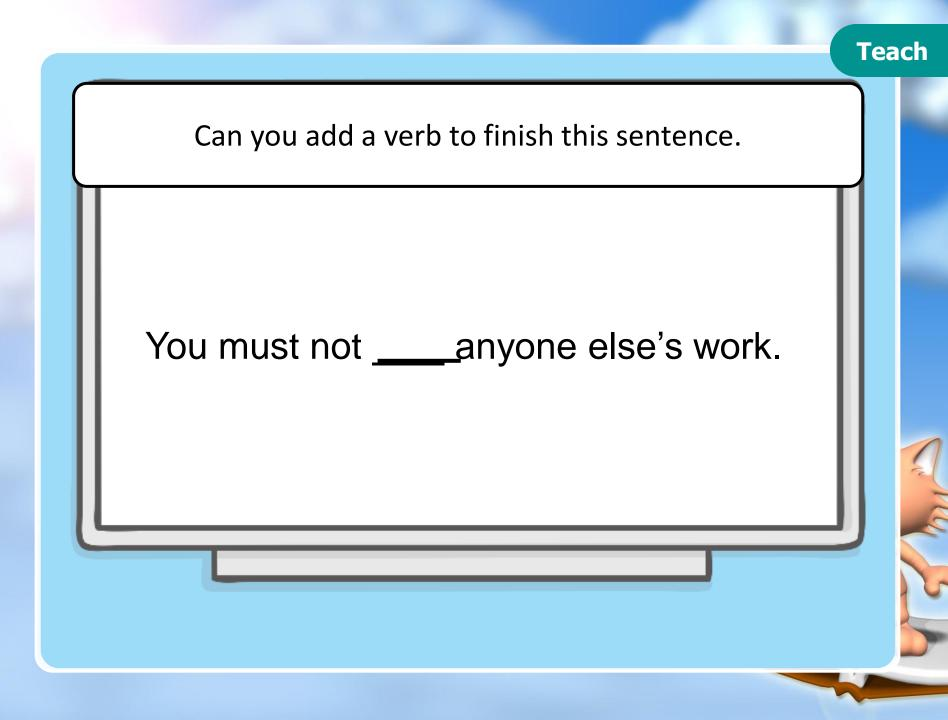
Say it! Look at it. Say it to the window, the door, the floor. Look at it.

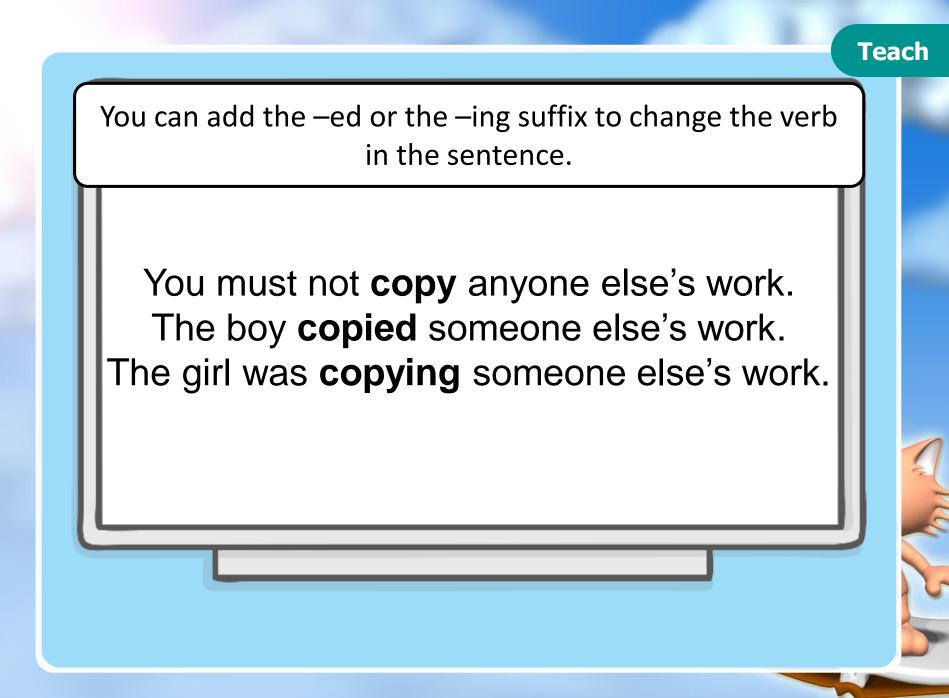
ed ing

Teach

Verbs are action words. They are things that you can do.

paint copy jump splash painted copied jumped splashed painting copying jumping splashing





Can ypu choose which verb to use in each sentence. Which words would make sense? Practise

annoying

I hope you are not <u>about</u> having to do a spelling test.

annoyed

I hope you are not <u>about</u> having to do a spelling test.





Practis

e

I know you might be feeling

worried



Practis

e

If you ______and learnt the words that I gave you last Monday, you will be fine.





Practis

e

It doesn't matter how well you do, as long as you _____your hardest.





Practis

e

It doesn't matter how well you do, as long as you _____your hardest.





Practis

e



I feel annoyed at myself.

I don't know why we were worrying.

I wish we had not copied.



Can you write down what you think Flo and Ash might say to each other. These words will help you.


> annoyed worrying <u>copied</u>



Today, we have learnt to add <u>–ed</u> and <u>–ing</u> to words ending in y. We have also learnt about verbs.



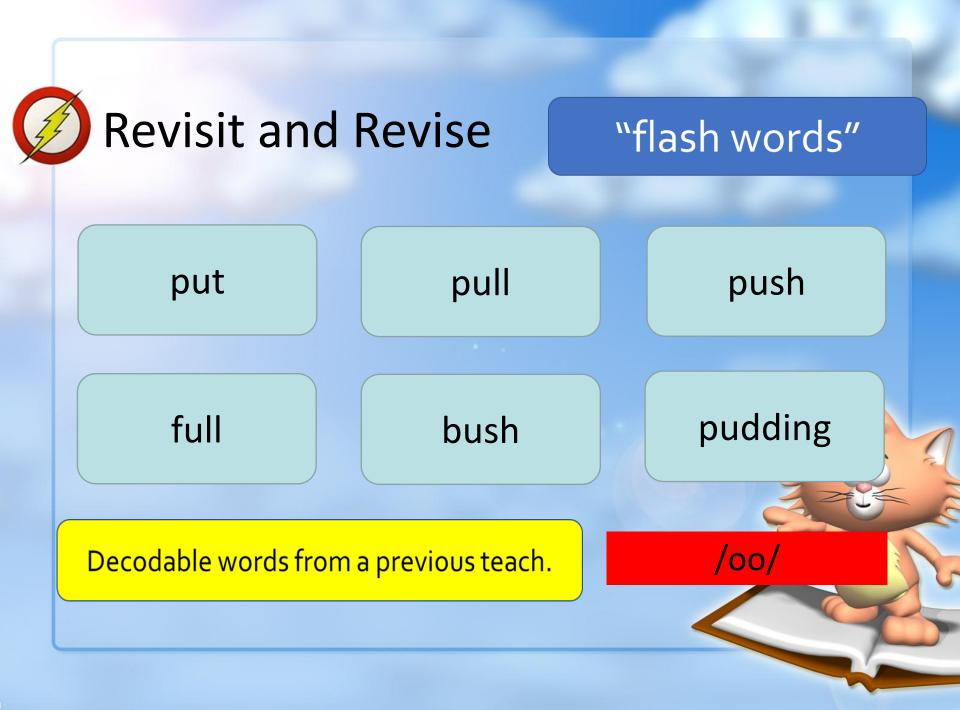
Thursday



Revisit and Revise Practise reading the phase 2 3 and 5 graphemes.







Spelling

Today, we are learning to add **-er** to words ending in **y**. Todays learning is....

er

Say it! Look at it. Say it to the window, the door, the floor. Look at it.

Teach

When adding **-er** to words ending in **-y** with a consonant before it, the **y** should first be changed to an **'i'**. Click each word.

hannier

The –y is changed to an 'i' and –er is added when an adjective has two syllables. The adjective becomes a superlative, giving it a greater meaning or emphasis than the root word. For example, if one person is happier than another, then they are more happy than them.

Click me for Kit's teaching tips!

Astrid is tidying up her ballet shoes. Can you read the words ending in 'y' with —er added to them?













Dancing Sam

Flo is dancing around. As she dances, the missing words ending in 'y' with –er added to them have swirled around. Help to put them back in the right order so the sentence makes sense.

I will give you a clue. These are the words but can you add them correctly to the sentences? funnier, happier, easier, luckier



It is to dance well if you have practised.

s r e e i a



Kit is _____when he wears his special shorts.

urilkeu



The _____person made me laugh more.

niunfne




The I am, the more I smile!

rpphiae



Text Detectives

Dexter and Ash have brought a letter home from school. Can you spot any words ending in '**y**' with **-er** added to them?





School Talent Contest

Apply

Check

Do you find something easier than others? Perhaps you are funnier than most? Or just luckier than the average person! Make Mr Philips happier than ever by performin in the school talent contest!

Can you write some interesting sentences using these words.




Can you use because, and, so, but, in your sentence.



Today, we have learnt to add **-er** to words ending in **y**.

Apply

Friday



Revisit and Revise Practise reading the phase 2 3 and 5 graphemes.





Revisit and Review

Let's practise reading some of this week's words.

happier


luckier

funnier

easier



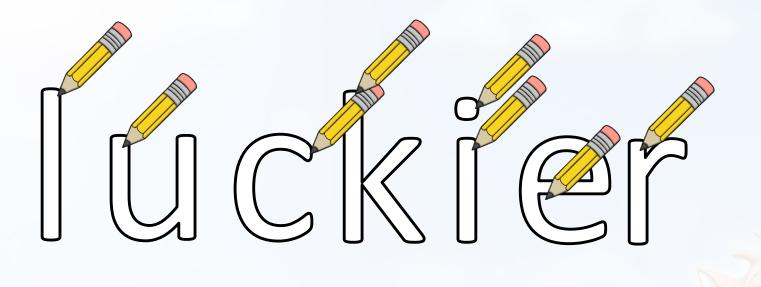


















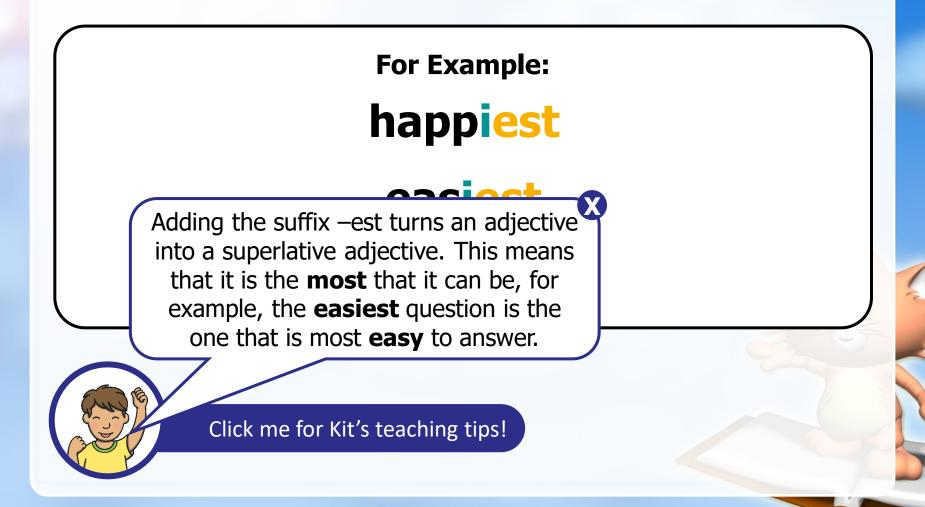
Today, we will add –**est** to words ending in **y**. Todays learning is....

Say it! Look at it. Say it to the window, the door, the floor. Look at it.

est



When adding -**est** to words ending in **y**, the **y** should first be changed to an **i**. Click on the words and see what happens.





Sparks is feeling angry. He has words swirling around his head. Can you read what they say?

















The footballs in the playground have **y** words with -**est** added to them but some of the letters have rubbed off. Can you find the missing letters? Please write the letters on your white board with your buddy.












Mrs Diffin has asked Sparks to write a letter of apology to a friend. Can you please check it through before he gives it to him.

> Proofreading is an important skill. Encourage your children to proofread their own or a friend's work.

> > Click me for Kit's teaching tips!



Apply



Sorry Is Not the Easiest Word

Mr Philips has asked Kit to write a letter of apology to Jake. Check it through before he gives it to him.

Dear Jake,	
I should not have got so cross. I do not find	
practicing jokes the easyess f things to do and it	
was hard for me to see that you were the funcesist at breaktime. I'm sorry if I have upset you. I	
would be the happy is boy ever if you could	
 forgive me.	
Lots of love, Check	Car D
Kit xx	

Can you write some interesting sentences using these words.



Today, we have learnt to add –**est** to words ending in **y**.



Remember the rule: change the **y** into an i before **adding** 'er' or '**est**'

Well Done